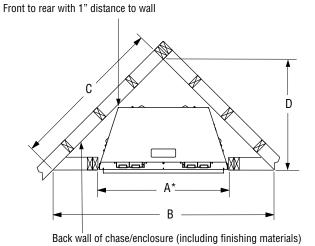
# **VRL3000 SERIES**



O" (0)
6" (308) Min. if
Optional Surround
is Used
Inches (millimeters)

**Standard** 

18 (458)

Framing construction to be 2 x 4 or larger

Corner

C	D	E	F*
49-3/4 (1264)	35-1/4 (895)	29 (737)	18 (458)

29 (737)

41-3/8 (1051)

A\* Minimum opening size: additional 1/8" per side is recommended.

A \*

45-7/8 (1165)

55-7/8 (1420)

F\* For flush framing installations.

Model

45" Models

55" Models

 ${\bf NOTE:}\ {\bf If}\ {\bf flush}\ {\bf framing}\ {\bf unit},\ {\bf field}\ {\bf supplied}\ {\bf non-combustible}\ {\bf board}\ {\bf will}\ {\bf need}\ {\bf to}\ {\bf be}\ {\bf used}.$ 

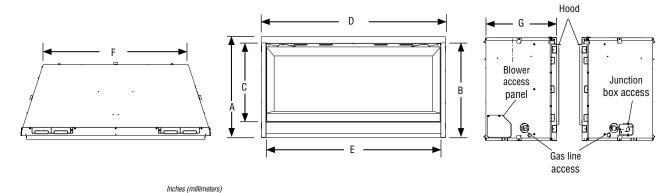
В

70-3/8 (1788)

82-3/4 (2102)

Fireplace Dimensions

Standard Framing Dimensions



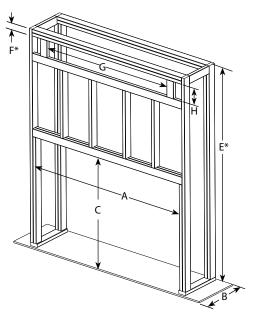
58-1/2 (1486)

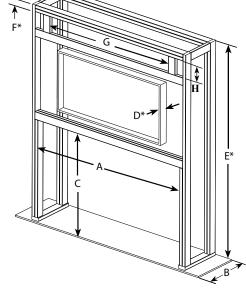
Top View Front View Left Side View Right Side View

Model	A	В	C	D	E	F	G
45" Model	s 24-3/4 (629)	23-1/4 (591)	19-3/8 (492)	45-1/2 (1156)	42-7/8 (1089)	34-3/4 (883)	17 (432)
55" Model	s 24-3/4 (629)	23-1/4 (591)	19-3/8 (492)	55-1/2 (1410)	52-7/8 (1344)	44-3/4 (1137)	17 (432)

NOTE: DIAGRAMS & ILLUSTRATIONS ARE NOT TO SCALE.







with HeatFlo Kit for Flush Wall

with HeatFlo Kit for Recessed Wall Pocket

Framing Dimensions - Inches (millimeters)								
	Α	В	C	D*	E*	F*	G	Н
45" Models	45-7/8 (1165)	18 (458)	29 (737)	3-1/2 (89)	81-1/2 (2070)	3-1/2 (89)	43-1/2 (1105)	5-1/8 (130)
55" Models	55-7/8 (1420)	18 (458)	29 (737)	3-1/2 (89)	81-1/2 (2070)	3-1/2 (89)	53-1/2 (1359)	5-1/8 (130)

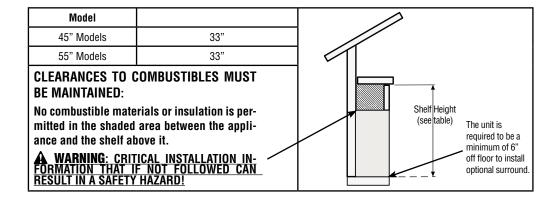
D\* Maximum allowable depth

F\* Minimum distance from framed opening to ceiling

**NOTE**: Unit must be installed a minimum of 6" off floor if the optional surround is to be installed.

TVs should not be used in situations where the actual TV temperature exceeds the manufacturer's technical specification. Contact the TV manufacturer directly if you cannot locate this information or have questions regarding this information.

helf Height



NOTE: DIAGRAMS & ILLUSTRATIONS ARE NOT TO SCALE.

E\* Minimum height from appliance base to ceiling

	Fireplace Reference Information							
Cat. No.	Model	Description	Shipping Wt.	Shipping Vol.				
F4683	VRL3045ZEN	45" Linear VF, Lights, Elec NG	150 lb.	11.9 cu. ft.				
F4684	VRL3045ZEP	45" Linear VF, Lights, Elec LP	150 lb.	11.9 cu. ft.				
F4685	VRL3055ZEN	55" Linear VF, Lights, Elec NG	170 lb.	14.8 cu. ft.				
F4686	VBI 30557FP	55" Linear VE Lights Flec NG	170 lb	14.8 cu ft				

Report No. F21-664

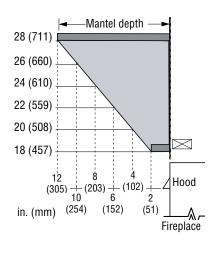


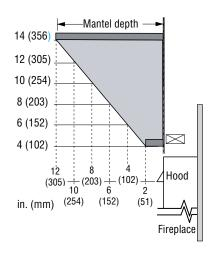
Listed by PFS TECO to - ANSI Z21.88 (in Canada, CSA-2.33), and CAN/ CGA-2.17-M91 in both USA and Canada, as a vented gas fireplace heater.

#### **Mantel Clearances**

#### VRL3000 Series, Standard Installation

### VRL3000 Series w/Accessory HeatFlo Kit Installed





## **Side Wall Clearances**

